Clinical Trials of Potential Cognitive-Enhancing Drugs in Schizophrenia: What Have We Learned So Far?

Richard S. E. Keefe^{1,*}, Robert W. Buchanan², Stephen R. Marder³, Nina R. Schooler⁴, Ashish Dugar⁵, Milana Zivkov⁶, and Michelle Stewart⁵

¹Department of Psychiatry and Behavioral Sciences, Duke University Medical Center, Durham, NC; ²Maryland Psychiatric Research Center, University of Maryland School of Medicine, Baltimore, MD; ³Desert Pacific Mental Illness Research, Education, and Clinical Center, Semel Institute for Neuroscience, University of California, Los Angeles, Los Angeles, CA; ⁴Department of Psychiatry and Behavioral Sciences, SUNY Downstate Medical Center, Brooklyn, NY; ⁵Pfizer Inc., New York, NY; ⁶Trogir, Croatia

*To whom correspondence should be addressed; tel: +1 (919) 684-4306, fax: +1 (919) 684-2632, e-mail: richard.keefe@duke.edu

In light of the number of studies conducted to examine the treatment of cognitive impairment associated with schizophrenia (CIAS), we critically reviewed recent CIAS trials. Trials were identified through searches of the website "www.clinicaltrials.gov" using the terms "schizophrenia AND cognition," "schizophrenia AND neurocognition," "schizophrenia AND neurocognitive tests," "schizophrenia AND MATRICS," "schizophrenia AND MCCB," "schizophrenia AND BACS," "schizophrenia AND COGSTATE," and "schizophrenia AND CANTAB" and "first-episode schizophrenia AND cognition." The cutoff date was 20 April 2011. Included trials were conducted in people with schizophrenia, the effects on cognition were either a primary or secondary outcome, and the effect of a pharmacologically active substance was examined. Drug challenge, pharmacokinetic, pharmacodynamic, or prodrome of psychosis studies were excluded. We identified 118 trials, with 62% using an add-on parallel group design. The large majority of completed trials were underpowered to detect moderate effect sizes, had ≤ 8 weeks duration, and were performed in samples of participants with chronic stable schizophrenia. The ongoing addon trials are longer, have larger sample sizes (with a number of them being adequately powered to detect moderate effect sizes), and are more likely to use a widely accepted standardized cognitive battery (eg. the MATRICS Consensus Cognitive Battery) and MATRICS guidelines. Ongoing studies performed in subjects with recent onset schizophrenia may help elucidate which subjects are most likely to show an effect in cognition. New insights into the demands of CIAS trial design and methodology may help increase the probability of identifying treatments with beneficial effect on cognitive impairment in schizophrenia.

Key words: cognition/neurocognition/cognitive impairment/CIAS/schizophrenia

Introduction

Neurocognitive impairments are a core component of schizophrenia. They include significant deficits in memory, attention, working memory, problem solving, processing speed, and social cognition.^{1–3} These impairments have been shown to be associated with various impaired functional outcomes.^{4,5} The severity of cognitive impairment predicts poorer treatment adherence^{6,7} and increased relapse risk in first-episode patients.⁸ Furthermore, imaging studies have demonstrated relationships between cognitive deficits and structural or functional brain abnormalities.^{9–13} Due to the clinical relevance of neurocognitive impairment in schizophrenia and in particular its relationship to poor functional outcomes, development of new therapies to enhance cognition in schizophrenia remains one of the most pressing challenges in psychopharmacology.^{1,14–16}

The joint academic, government, and industry Measurement and Treatment Research to Improve Cognition in Schizophrenia (MATRICS) initiative facilitated the development of guidelines for the design of clinical trials of drugs for neurocognitive impairment in schizophrenia¹⁷ and created the MATRICS Consensus Cognitive Battery (MCCB)^{18,19} for measuring cognitive treatment outcomes in schizophrenia. Based on experience from early studies that used the MATRICS clinical trial guidelines, the MATRICS investigators recommended revision of the inclusion criteria to enhance recruitment while maintaining sufficient methodological rigor.²⁰ The proposed revisions relaxed the symptom inclusion criteria for hallucinations and delusions, removed the negative symptom criterion, and revised the antipsychotic medication inclusion criterion to include first generation antipsychotics in the context of no concomitant

 \odot The Authors 2011. Published by Oxford University Press on behalf of the Maryland Psychiatric Research Center.

This is an Open Access article distributed under the terms of the Creative Commons Attribution Non-Commercial License (http://creativecommons.org/licenses/ by-nc/3.0), which permits unrestricted non-commercial use, distribution, and reproduction in any medium, provided the original work is properly cited.

anticholinergic agents and minimal extrapyramidal symptoms. Antipsychotic polypharmacy is now allowed in the absence of pertinent pharmacodynamic/pharmacokinetic considerations.

In view of the activities related to the treatment of cognitive impairment associated with schizophrenia (CIAS), and in particular, the number of clinical trials involving pharmacological treatments of CIAS, we critically reviewed recent CIAS trials to answer the following questions: (a) What has been learned so far? (b) Which factors may contribute to negative study results? (c) What are we likely to learn from ongoing studies? and (d) How may these lessons help shape future trials?

Methods

To identify trials for inclusion in the analysis, we performed a search of the website "www.clinicaltrials.gov." Trial registration on this trial registry started in 2000 for National Institute of Health grants and in 2002 for industry-sponsored trials. We used the following search terms "schizophrenia AND cognition," "schizophrenia AND neurocognition," "schizophrenia AND neurocognitive tests," "schizophrenia AND MATRICS," "schizophrenia AND MCCB," "schizophrenia AND BACS," "schizophrenia AND COGSTATE," and "schizophrenia AND CANTAB" and "first-episode schizophrenia AND cognition." The cutoff date for these searches was April 20, 2011. Trials identified through this initial search were individually screened, and ones fulfilling the following criteria were included in the analysis

- Conducted in people with schizophrenia
- The effects on cognition were either a primary or secondary outcome
- The effect of a pharmacologically active substance was examined (as a monotherapy, add-on therapy, or in combination with other nonpharmacological therapeutic method, eg, cognitive remediation)
- Not a drug challenge, pharmacokinetic, pharmacodynamic, or prodrome of psychosis study

Identified trials were grouped into completed ongoing and terminated trials and then subsequently classified by the following study designs: (1) trials using add-on, placebo-controlled parallel group design and (2) trials using other designs (crossover open-label monotherapy parallel-group and monotherapy single group, post switch open-label design).

For each trial included in the analysis, the following information was manually retrieved from the trial description at www.clinicaltrials.gov and tabulated

- Pharmacological agent under study
- Putative mechanism of action
- Trial NCT registration number

- Sponsor
- Start date
- Current status of the trial
- Indication
- Dose
- Participant population characteristics as per inclusion and exclusion criteria
- Baseline cognitive impairment as an inclusion criterion and its definition (where applicable)
- Study design
- Biomarkers examined in the study (if applicable)
- Other outcome variables

For each completed trial, information on results was retrieved from www.clinicaltrials.gov, and supplemental searches were performed on PubMed, Google, and Google Scholar to identify additional results available in the public domain (eg, publications, published abstracts, or press releases). For the completed trials with available results, a summary of those results along with age-related variables (mean age, years since diagnosis and age at onset of illness) and baseline cognitive test scores were presented. For terminated trials, a brief description of the reason(s) for termination was also extracted based on available information. The results were displayed in tabular format and summarized using descriptive statistics where appropriate. For double-blind add-on trials, we also included information on whether the study had sufficient statistical power (beta = .80) to identify true treatment differences based upon the following assumptions: 2-tailed alpha of .05, test-retest of the primary outcome of intraclass correlation (ICC) = .90 (consistent with the MCCB composite score in multisite studies)²¹ and true effect sizes of d = 0.5 (medium effect) and d = 0.8 (large effect), which resulted in observed effect sizes of 0.47 and 0.76, respectively. Note that these assumptions were not strictly met in some cases, especially for studies using outcome measures with lower reliability and study designs with multiple treatment arms. We present in figure 1, the sample size requirements to achieve power of beta = .80 for various effect size estimates and test-retest reliabilities.

Results

Our analysis included 118 studies that satisfied inclusion criteria.

Terminated Trials

We identified 11 terminated trials (6 add-on, placebocontrolled double-blind trials; 1 cross-sectional prospective add-on trial; 1 open-label trial; and 3 monotherapy trials) (see online supplementary table 1). The MCCB^{18,19} was the primary outcome measure in 3 trials; the neuropsychological assessments varied across the remainder of the terminated trials. Two trials were terminated due to difficulties with recruitment, 1 trial at the sponsor's

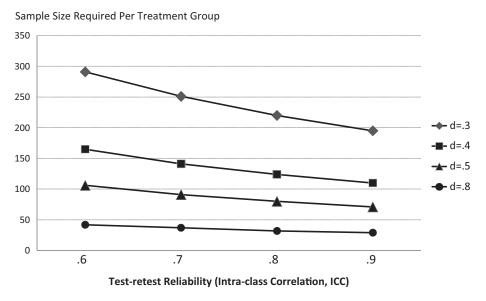
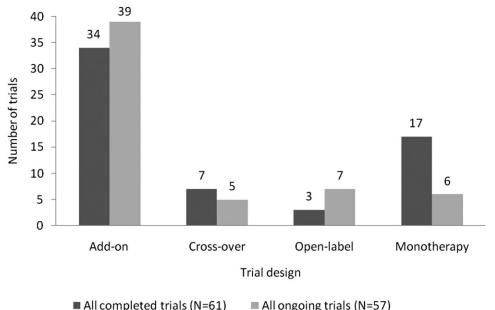


Fig. 1. An illustration of sample size requirements to achieve sufficient power (beta = .80) based upon estimated effect size (cohen's d) and testretest reliability (intraclass correlation [ICC]).

request due to adverse animal toxicology data, 4 trials due to a lack of any apparent clinical benefit, and the sponsor of 1 trial closed their neuroscience program. The results of the last trial are being analyzed by an academic consortium (Keefe, personal communication). For the remaining trials, the sponsor terminated the study prior to recruitment start without providing any reasons for the decision, in 1 trial, the compound was withdrawn from the market in European Union, and for 1 trial, no information was provided. We will not discuss terminated studies in any further detail in this article.

Completed and Ongoing Trials

Trial Design. A randomized, double-blind placebo-controlled add-on design was recommended by the MATRICS panel¹⁷ and is the primary design used in CIAS trials (55.7% of all completed and 63.9% of all ongoing trials) (figure 2). Crossover or monotherapy trials were less frequent, possibly due to the concern of the utility of crossover study designs in cognition studies²² and the lack of a clear regulatory path to obtaining approval for a monotherapy that would also treat cognitive impairment in schizophrenia.²⁰



All completed trials (N=61)

Fig. 2. Trial designs used in completed and ongoing trials.

3

Downloaded from http://schizophreniabulletin.oxfordjournals.org/ by guest on December 11, 2011

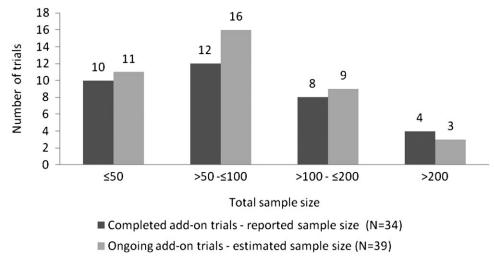


Fig. 3. Total sample size in completed and ongoing add-on trials.

Mechanisms of Action Studied. The studies included many pharmacological treatments with diverse pharmacological mechanisms of action (MoA) (see online supplementary tables 1–5). The following MoAs have been or are currently being examined in 2 or more studies: NMDA receptor modulation, NMDA glycine site agonism/partial agonism, NMDA glycine site antagonism, H3 antagonism, selective activation of hypothalamic regions associated with wakefulness noradrenergic receptor reuptake inhibition, acetylcholine esterase inhibitors, α_7 receptors agonism/partial agonism, $\alpha 4\beta_2$ nicotinic receptors partial agonism, cannabinoid receptor antagonism, D2 partial agonism + 5-HT_{2A} antagonism, and D₁/ D₂ agonism. Agents acting at the NMDA receptor were the most frequently examined class of agents.

Completed Trials. Among the 61 completed trials (figure 2), 34(55.7%) used double blind, randomized, placebo-controlled add-on design; 7(11.5%) used randomized, double-blind, placebo-controlled crossover design; 3(4.9%) used add-on open-label design; and 17(27.9%) were monotherapy trials. No clear preference or consistency in the primary neurocognitive outcome measure was observed. Results of 50.0% of add-on trials and 22.0% of trials using other designs were available in the public domain.

Ongoing Trials. Among the 57 ongoing trials, 31(68.4%) are add-on trials; 5(8.8%) are crossover trials, 7(12.3%) are open label, and 6(10.5%) are monotherapy trials. In 79.5% (N = 31) of the ongoing add-on trials and in 88.9% (N = 16) of ongoing trials using other designs, recruitment began since 2007. The MCCB^{18,19} (either alone or in combination with another neurocognitive assess-

4

ment battery) is the primary outcome measure in 53.8% (N = 21) of ongoing add-on trials and in 38.9% (N = 7) of ongoing trials using other designs.

Characteristics of Completed and Ongoing Add-on Trials

Sample Size. A similar distribution of sample sizes was observed for both completed trials and ongoing trials (figure 3). However, only 17.6% of completed and 35.9% of ongoing trials report a sample size that was or is anticipated to be sufficient to produce statistical power to detect a medium (d = 0.5) effect size, which requires 71 subjects per group (using 2-arm trial with drug and placebo) assuming the primary outcome measure has excellent test-retest reliability (ICC = .90) as with the MCCB composite score²¹ (see online supplementary tables 2 and 4).

Trial Duration. While the trial duration was ≤ 8 weeks in the majority of completed trials (58.8%), there is a pattern of longer duration among ongoing trials, with 66.7% being >8 weeks long. Nevertheless, despite a moderate shift toward longer trial duration, the length of 33.3% of ongoing trials is ≤ 8 weeks.

Outcome Variables Used to Assess Cognitive Impairment.

Among the completed add-on trials, no clear preference or consistency in the primary outcome measures was observed (see online supplementary figure 1). No specific information about the primary outcome variable was available for 29.4% of completed add-on trials, while the $MCCB^{18,19}$ (alone or in combination with other cognitive tests batteries, eg, Brief Assessment of Cognition in Schizophrenia [BACS²³]) or Cambridge Neuropsychological Test Automated Battery (CANTAB²⁴) was used in 14.7% of these trials (see online supplementary figure 1). Other neuropsychological batteries (eg, BACS²³ or CANTAB²⁴) were used in 20.6% trials and various cognitive domain-specific tests in 35.3% of completed trials.

In 79.5% of the ongoing add-on trials, recruitment began since the development of the MCCB.^{18,19} In 53.8% of ongoing add-on trials, the MCCB (alone or in combination with other neurocognitive test batteries such as BACS,²³ CANTAB,²⁴ or CogState Schizophrenia Battery —CSSB²⁵) is the primary outcome measure (see online supplementary figure 1). Use of other batteries or domain-specific test is limited in the ongoing add-on trials (each in 12.8% of trials).

Functional Endpoints. No precise information on functional outcome or functional capacity measures was available for the majority of completed (25/73.5%) and ongoing (35/89.7%) trials. In those that reported a functional outcome, the University of California San Diego Performance Skills Assessment²⁶ was the most frequently used functional capacity measure; it was included in 4/11.8% of the completed and 4/10.3% of the ongoing trials. Other measures included the Global Assessment of Functioning²⁷ and the Strauss-Carpenter Level of Functioning Scale.²⁸

Participant Population Characteristics. Age Baseline characteristics of subjects included in the completed studies with available results (N = 17) are summarized in table 1. In general, completed add-on studies recruited stable subjects with schizophrenia between 18 and up to 60-65 years of age. Mean age ranged between 25.1 and 52.7 across the treatment groups; in the majority of studies it was between 40 and 49 years. The only outlier with respect to the age inclusion criterion was a trial of minocycline, ²⁹ which included subjects with recent onset schizophrenia between 18 and 35 years. Among these 17 completed studies, the mean age of illness onset was reported in only 2 studies (11%-8%; onset at 22.7-25.9 y of age across the treatment groups) and mean duration of illness in 7 studies (41.2%; ranging between 13.0 and 25.5 y across the treatment groups). In general, ongoing add-on trials are recruiting subjects typically 18 to 55/60/ 65 years of age (see online supplementary table 4). The exceptions are 5 trials (8.8%), 3 of which included subjects <35 years old, one between 18 and 45 years and one between 18 and 50 years.

Sex Participants of both sexes were recruited in the completed studies; male subjects were in a clear majority, with 68% men across all study samples. Ongoing add-on trials are recruiting subjects of both sexes (see online supplementary table 4).

Baseline Cognitive Impairment as Inclusion Criterion A defined level of cognitive impairment was used as an inclusion criterion in 20.6% of the completed and 15.4%

of the ongoing add-on trials (see online supplementary tables 2 and 4). However, there was no consistency in the choice of definitions of cognitive impairment used across the studies.

Baseline Cognitive Impairment of Subjects Included in the *Completed Trials* Based on the available data (table 1), the subjects included in the completed trials had at least a minimal level of cognitive impairment. The MCCB^{18,19} was used in 2 trials with available results. In the armodafinil trial, 31 mean baseline MCCB composite scores (SD) ranged between 20.8(8.5) and 27.8(8.6) across the treatment groups. In the MK-0777 trial, 37 the mean scores ranged between 27.9 (12.2) and 31.0(12.6). These numbers are consistent with the MCCB screening scores of 323 patients in the 29-site lurasidone vs risperidone trial, for which treatment results are not yet available.²¹ The mean baseline score for the entire study sample in that trial was 24.7 (12.1).²¹ In 6 ongoing trials (15.4%), inclusion criteria defined an acceptable level of baseline cognitive impairment (see online supplementary table 4).

Results of Completed Add-on Trials. The summary of available trial results is presented in table 1.

Only one of the above studies with available results (see table 1) had sufficient power to detect a medium (d = 0.5) effect size, while several studies had sufficient power to detect a large (d = 0.8) effect. None of the 3^{46-48} completed crossover trials with available results reported any significant effects of drug on cognitive performance compared with the placebo (see online supplementary table 3). Only 2 of 6 completed monotherapy trials are currently published^{49,50} but without results of neurocognitive testing.

Discussion

Our search of www.clinicaltrials.gov identified 118 CIAS trials that satisfied criteria for inclusion in our analysis. It should be noted that, despite its size, www.clinicaltrials.gov is only one among many national and international clinical trial registries, and therefore while the data obtained on CIAS clinical trials are informative, they are not exhaustive. In addition, some older trials may not be registered at www.clinicaltrials.gov, or some trials may not have been identified in the search and therefore omitted from this analysis. Our analysis showed that addon, placebo-controlled, double-blind design is predominant across terminated, completed, and ongoing trials and that the use of widely accepted standardized cognitive batteries is increasing. However, other critical methodological issues, such as sample sizes to achieve standard statistical power, appear to be suboptimal in many studies. The studies included pharmacological treatments with many diverse mechanisms of action, though agents acting at the NMDA receptor have been examined most frequently. The lack of available

Compound (in bold)/NCT Identifier/Study Description as per www.clinicaltrials.gov	Source	Number of Subjects Per Treatment Group/Power Calculations Provided (Yes/No)	Sufficient Sample Size to Detect a Large Effect Size	Sex Distribution (Males/Females)	Mean Age, years (SD); Duration of Illness, years (SD)	Cognition as a Primary Outcome	Baseline Cognitive Impairment	Primary Cognitive Outcome Variable and Mean Score (SD) on Primary Cognitive Outcome Variable	Mean Score (SD) on Symptom Severity Scale	Results Summary
AL- 108/Davunetide NCT00505765 Phase II/interventional	Javitt et al ³⁰	Not reported	No	Not reported	Not reported; Not reported	Yes	Performance less than the maximum cutoff for one of the following MCCB tests: letter-number span (20), HVL1 total (31), and CPT <i>d</i> -prime (3.47)	MCCB, Not reported	Not reported	 No statistically significant separation attained vs placebo on MCCB Statistically significant separation attained on the UPSA
Ampakine NCT00235352	Goff et al ³¹	Ampakine, N = 51 Placebo, N = 54 Yes, the sample	; Yes	Ampakine, 44/7; Placebo, 43/11	Ampakine, 43.7(11.0); Placebo, 42.0(9.3); Not reported	Yes	Not used	NAART, TMT, DS-CPT, California Verbal Learning Test, faces, and family pictures subtests from WMS-III, WCST, letter, and category fluency, letter- number span- grooved peg board Composite	PANSS total: Ampakine, 66.1(16.5); Placebo, 69.7(16.3)	 No difference from placebo when added to clozapine, olanzapine, or risperidone.
Phase II/interventional		size was calculated to provide an 80% likelihood of detecting a between- groups effect size of 0.6.						score values at baseline not reported		
Armodafinil NCT00487942 Phase II/interventional	Kane et al ³²	Armodafinil 50 mg/day, N = 15; Armodafinil 100 mg/day, N = 15; Armodafinil 200 mg/day, N = 15; Placebo, N = 15; None described		Armodafinil 50 mg/day, 11/4; Armodafinil 100 mg/day, 10/5; Armodafinil 200 mg/day, 11/4; Placebo, 12/3	Armodafinil 50 mg/day, 44.8(8.9); Armodafinil 100 mg/day, 40.4(9.6); Armodafinil 200 mg/day, 41.4(9.8); Placebo, 46.0(7.8); Not reported	Yes	Not used	MCCB: Armodafinil 50 mg/day, 27.8(8.6); Armodafinil 100 mg/day, 20.6(8.5); Armodafinil 200 mg/day, 22.1(16.4); Placebo, 22.3(14.6)	Not available	 No improvement in cognitive measures Add-on armodafinil appeared to mitigate negative symptoms, as assessed by changes in the PANSS negative subscore but not on the SANS
Atomoxetine	Kelly et al ³³	Atomoxetine, N = 10; Placebo,	No	Atomoxetine, 8/2; Placebo, 8/4	Atomoxetine, 48.9(5.7); Placebo,	No (changes in positive symptoms and negative	were required	Reaction time, processing speed and efficiency,	BPRS total: Atomoxetine, 32.5(9.7);	 No evidence of variation in treatment effects on z score changes

• Table 1. Summary of Completed Add-On Studies with Results in Public Domain

Compound (in bold)/NCT Identifier/Study Description as per www.clinicaltrials.gov	Source	Number of Subjects Per Treatment Group/Power Calculations Provided (Yes/No)	Sufficient Sample Size to Detect a Large Sex Distribution Effect Size (Males/Females)		Cognition as a Primary Outcome	Baseline Cognitive Impairment	Primary Cognitive Outcome Variable and Mean Score (SD) on Primary Cognitive Outcome Variable	Mean Score (SD) on Symptom Severity Scale	Results Summary
NCT00161031 Interventional		<i>N</i> = 12; None described		49.1(8.5); Not reported	symptom measures)	≤90 on the RBANS	working memory-digit symbol, number sequencing, letter number sequencing, mental arithmetic, grooved pegboard, simple reaction time, complex reaction time, delayed match to sample from the automated neuropsychological assessment metric; (2) sustained attention and resistance to distractibility- Gordon's Continuous Performance Test; (3) learning and memory- California Verbal Learning Test and Brief Visual Memory Test; (4) executive functioning- Planning Test and Phonemic Fluency. Overall mean z score: Atomoxetine, 0.14 (0.52); Placebo, -0.13(0.72)	Placebo, 39.8(9.9)	 across the individual cognitive tests No between-group differences in symptom changes The authors conclude that these results are not promising, particularly as the study was powered
									appropriately and designed based on consensus standards for studying

$^{\infty}$ Table 1. Continued

Compound (in bold)/NCT Identifier/Study Description as per www.clinicaltrials.gov	Source	Number of Subjects Per Treatment Group/Power Calculations Provided (Yes/No)	Sufficient Sample Size to Detect a Large Effect Size	Sex Distribution (Males/Females)	Mean Age, years (SD); Duration of Illness, years (SD)	Cognition as a Primary Outcome	Baseline Cognitive Impairment	Primary Cognitive Outcome Variable and Mean Score (SD) on Primary Cognitive Outcome Variable	Mean Score (SD) on Symptom Severity Scale	Results Summary
Atomoxetine NCT00488163 Pilot study; phase IV interventional	Friedman et al ³⁴	Atomoxetine, N = 10; Placebo, N = 10; None described	No	Not reported	Not reported; Not reported	Yes	Presence of definable cognitive deficits of interest including visuospatial working memory, CPT, and WCST (eg, at least 1 SD below average).	BACS BACS composite standardized zscore Atomoxetine -1.13(0.61) Placebo -1.22(0.66)	PANSS total: Atomoxetine, 30.9(7.0); Placebo, 35.7(7.5)	 neurocognitive function No significant improvement on the BACS composite score Only significantly greater improvement with atomoxetine on the Work Skills domain of the SLOF Atomoxetine was associated with significantly greater increases in working memory-related activation of the left dorsolateral prefrontal and left posterior cingulate cortices. The negative results of this study conflict with the effectiveness of amphetamine in enhancing the cognitive abilities of schizophrenic patients and may be related to the differential pattern of cortical activation and deactivation
AZD3480 NCT00528905 Proof of concept; phase II, interventional	Press release, ³⁵ 10 December 2008	Estimated enrollement: 400; None described	Yes	No details provided	No details provided; Not reported	Yes	Not used	IntegNeuro computerized test battery; No details provided	No details provided	 amphetamine. No improvement on various cognitive domains of the IntegNeuro computerized test
trial Clozapine+ Risperidone NCT00272584 Phase IV, interventional	Honer et al ³⁶	Clozapine, N = 34; Clozapine + Risperidone, N = 34	No	Clozapine, 24/34; Clozapine + Risperidone, 25/34	Clozapine, 39.4 ± 11.0 ; Clozapine + Risperidone, 34.9 ± 8.5 ; Clozapine, 16.9 ± 11.2 ; Clozapine + Risperidone, 13.0 ± 9.0	No (reduction in PANSS total score)	Verbal working memory index: Clozapine, 0.09 ± 0.83 ; Clozapine + Risperidone, $-0-10 \pm 0.85$	Verbal Working Memory Index: Clozapine, -0.05 ± 0.99; Clozapine + Risperidone, 0.14 ± 0.93	PANSS total score: Clozapine, 89.8 ± 15.8; Clozapine + Risperidone, 84.8 ± 20.1	 battery No statistically significant difference in symptomatic benefit between augmentation with risperidone and placebo on the PANSS The verbal working-memory index showed a small decline in the risperidone group and a small improvement in

Compound (in bold)/NCT Identifier/Study Description as per www.clinicaltrials.gov	Source	Number of Subjects Per Treatment Group/Power Calculations Provided (Yes/No)	Sufficient Sample Size to Detect a Larg Effect Size	o e Sex Distribution (Males/Females)	Mean Age, years (SD); Duration of Illness, years (SD)	Cognition as a Primary Outcome	Baseline Cognitive Impairment	Primary Cognitive Outcome Variable and Mean Score (SD) on Primary Cognitive Outcome Variable	Mean Score (SD) on Symptom Severity Scale	Results Summary
D-cycloserine or	Buchanan	D-Cycloserine,	Yes	Not reported	D-Cycloserine,	Yes	Not used	Neuropsycholog	BPRS total:	 the placebo group (P = .02 for the comparison between the 2 groups in the change from baseline). No difference between D-
glycine NCT00222235 Phase II/III, interventional	et al ³⁷	N = 53; Glycine, N = 52; Placebo, N = 52; None described			44.4 (10.4); Glycine, 42.6(10.8); Placebo, 43.4(11.4); D- Cycloserine, 21.8(11.1); Glycine, 20.2(10.0); Placebo, 20.2(11.1)			ical Test Battery: Neuropsycholog ical Test Battery Summary z score: D-Cycloserine, -0.01(0.69); Glycine, -0.11(0.64); Placebo, 0.07(0.71)	D-Cycloserine, 1.9(0.4); Glycine, 1.9(0.4); Placebo, 1.9(0.4)	 cycloserine vs placebo in changes from baseline on the SANS No difference between D-cycloserine vs placebo or glycine vs placebo in changes from baseline on the cognitive domain z score
D-cycloserine	Goff et al ³⁸	D-Cycloserine, N = 19; Placebo, N = 19; None described	No	D-Cycloserine, 10/9; Placebo, 13/6	D-Cycloserine, 50.1(9.15); Placebo, 48.0(6.66); D-Cycloserine, 23.9(12.5); Placebo, 21.6(8.7)	Yes	Not used	Cognitive battery measuring 6 domains + LMT	SANS total: D-Cycloserine, 26.5(9.88); Placebo, 24.0(10.38)	• D cycloserine was associated with persistent improvement of negative symptoms compared with placebo and facilitated memory consolidation (thematic recall test) tested after 7 days.
NCT00455702 Phase IV,								Cognitive composite score (calculated as the mean of all 6 standardized domain scores). D-Cycloserine,		 These findings suggest that once-weekly dosing with d-cycloserine for negative and memory consolidation merits further study. As the first study of
interventional								-0.11 (-0.72); Placebo, -0.12(-0.60)		 As the first study of once weekly dosing in schizophrenia, this study was exploratory and so results must be considered preliminary.
Galantamine	Buchanan et al ³⁹	Galantamine, N = 42; Placebo, N = 44; None described	Yes	Galantamine, 37/5; Placebo, 37/7	Galantamine, 49.9(9.2); Placebo, 49.5(9.9); Not reported	Yes	A total score of ≤90 on the RBANS	Eight-test neuropsycholog ical test battery; RBANS total score:	BPRS total: Galantamine, 33.8(9.1); Placebo, 34.9(10.7)	 Significant improvements on the WAIS-III digit symbol and verbal memory measures with galantamine
NCT00176423 Phase IV, interventional								Galantamine, 70.3(10.1); Placebo, 69.4(12.3)		 Significant improvement on the GDS distractibility test with placebo. Galantamine may have selective benefits for

Compound (in bold)/NCT Identifier/Study Description as per www.clinicaltrials.gov	Source	Number of Subjects Per Treatment Group/Power Calculations Provided (Yes/No)	Sufficient Sample Size to Detect a Larg Effect Size	o e Sex Distribution (Males/Females)		Cognition as a Primary Outcome	Baseline Cognitive Impairment	Primary Cognitive Outcome Variable and Mean Score (SD) on Primary Cognitive Outcome Variable	Mean Score (SD) on Symptom Severity Scale	Results Summary
MEM 3454/R3484 NCT00604760	Press release, ⁴⁰ 19 November 2008	Estimated enrollment = 160; None described	Yes	Not reported	Not reported; Not reported	Yes	Not used	MCCB; Not reported	Not reported	 aspects of processing speed and verbal memory but interferes with practice effects during the performance of an attention task. In a Memory Pharmaceuticals press release dated 19 November 2008, the company announced that recruitment targets had been met and suggested top-line results of this study would be reported by the end of April 2009
Phase II, interventional Memantine	Lieberman et al ⁴¹	Memantine, N = 69; Placebo, N = 67	Yes	Memantine, 31/28; Placebo, 53/14	Memantine, 40.9(9.8); Placebo, 40.111.3);	No (changes in the PANSS total score)	Not used	BACS; BACS: Memantine, 0.19(0.71);	PANSS total: Memantine, 73.7(16.1); Placebo,	• At endpoint, total PANSS scores did not differ between the memantine and
NCT00097942		The required sample size was determined using the assumption that a clinically meaningful difference between the 2 treatment groups would			Memantine, 16.6(9.6); Placebo, 16.4(10.6)			Placebo, 0.01(0.67)	74.3(15.9)	 the placebo group A similar outcome was observed for all secondary measures. Memantine showed no efficacy as an adjunctive therapy in schizophrenia patients with residual psychopathology and was associated with a higher incidence of the second seco
Phase II, interventiona	1	be 8.5 points in total PANSS score with a pooled SD of 14.7.								 AEs than placebo. Incorrect calculation of BACS composite score made primary cognition analysis uninterpretable
Minocycline	Levkovitz et al ²⁹	Minocycline, N = 36; Placebo, N = 18; None described	No	Minocycline, 25/11; Placebo, 15/3	Minocycline, 25.14(4.77); Placebo, 24.67(4.24); Minocycline, 20.94(4.54);	No (changes in the SANS score)	Not used	CANTAB; composite CANTAB score values at baseline not reported	PANSS total: Minocycline, 42.54(18.66); Placebo, 43.56(18.12)	 Minocycline showed a beneficial effect on negative symptoms and general outcome (evident in SANS,

Compound (in bold)/NCT Identifier/Study Description as per www.clinicaltrials.gov	Source	Number of Subjects Per Treatment Group/Power Calculations Provided (Yes/No)	Sufficient Sample Size to Detect a Large Effect Size	e Sex Distribution (Males/Females)		Cognition as a Primary Outcome	Baseline Cognitive Impairment	Primary Cognitive Outcome Variable and Mean Score (SD) on Primary Cognitive Outcome Variable	Mean Score (SD) on Symptom Severity Scale	Results Summary
NCT00733057 Phase III, interventional					Placebo, 21.36(4.34)					 Clinical Global Impressions scale). A similar pattern was found for cognitive functioning, mainly in executive functions (working memory, cognitive shifting, and cognitive shifting, and cognitive shifting. Overall, the findings support the beneficial effect of minocycline add-on therapy in early-phase schizophrenia.
MK0777	Buchanan et al ⁴² The sample size was determined with the ANCOVA power formula, $n.2(z_z)^2$ s2 (1_R 2)/ d2, with z_z 2.24, z_z .842 (correspond ing to power80), $R_{\rm the}$ correlation between baseline and end of study measures of the primary outcome (estimated to equal .6 for the MCCB composite score), d the difference between groups, and s the SD of	MK0777, 3 mg BID, <i>N</i> = 18; MK0777, 8 mg BID; <i>N</i> = 21; Placebo, <i>N</i> = 21	No	Males: MK0777, 3 mg BID, 61.1%; MK0777, 8 mg BID, 61.9%; Placebo, 77.2%	MK0777, 3 mg BID, 43.3 (9.3); MK0777, 8 mg BID, 44.9 (8.7); Placebo, 40.0 (19.9); Not reported	Yes	Performance less than the maximum cutoff for of the following MCCB tests: (1) Letter-number span (20); (2) HVLT total (31); and (3) CPT <i>d</i> -prime (3.47); able to complete the baseline MCCB validly as assessed by Chief Neuropsycholog ist or NP tester; raw score of 6 or greater on the WTAR	MCCB; MCCB mposite core, MK0777, 3 mg BID, 31.0(12.6); MK0777, ; 8 mg BID, 27.9 (12.2); Placebo, 30.1 (13.1)	BPRS otal core, MK0777, 3 mg BID, 28.9 (5.2); MK0777, 8 mg BID, 29.8 (6.2); Placebo, 26.8 (6.4)	 No significant group differences on the MCCB composite score. Participants randomized to placebo performed significantly better on visual memory and reasoning/problem- solving tests than participants assigned to either MK-0777 dose.

Compound (in bold)/NCT Identifier/Study Description as per www.clinicaltrials.gov	Source	Number of Subjects Per Treatment Group/Power Calculations Provided (Yes/No)	Sufficient Sample Size to Detect a Large Effect Size	Sex Distribution (Males/Females)		Cognition as a Primary Outcome	Baseline Cognitive Impairment	Primary Cognitive Outcome Variable and Mean Score (SD) on Primary Cognitive Outcome Variable	Mean Score (SD) on Symptom Severity Scale	Results Summary
NCT00505076 Phase II, interventional	the primary outcome. Planned to enroll 30 participants/ group, which would have enabled detecting an effect size _ .73 with power80. The actual recruitment was only approximate ly 20 participants/ group, but the observed R approxi mately 9, suggesting power to detect an effect size									• There were no significant group differences on the AX-Continuous Performance Test or N-Back d prime scores or UCSD Performance-Based Skills Assessment-2 and Schizophrenia Cognition Rating Scale total scores.
Modafinil NCT00573417	of .49. Freudenreich et al ⁴³	Modafinil + clozapine, N = 19; Placebo, N = 18; None described	No	Modafinil, 14/4; Placebo, 12/4	Modafinil, 44.2(12.0); Placebo, 46.4(6.4); Modafinil, 18.9(11.2); Placebo 20.2(8.2)	Yes	Not used	COGBAT composite score; COGBAT (Slope)(SE), Modafinil, 0.018(0.01); Placebo, 0.028(0.01)	PANSS otal: Modafinil, 63.8(15.5); Placebo, 70.3(13.7)	 Modafinil did not reduce negative symptoms or wakefulness/fatigue or improve cognition compared with placebo. Given the limited power to detect a treatment effect and the clear possibility of a type II error, larger trials are needed to resolve or refute a potential therapeutic effect of

Compound (in bold)/NCT Identifier/Study Description as per www.clinicaltrials.gov	Source	Number of Subjects Per Treatment Group/Power Calculations Provided (Yes/No)	Sufficient Sample Size to Detect a Larg Effect Size	o e Sex Distribution (Males/Females)		Cognition as a Primary Outcome	Baseline Cognitive Impairment	Primary Cognitive Outcome Variable and Mean Score (SD) on Primary Cognitive Outcome Variable	Mean Score (SD) on Symptom Severity Scale	Results Summary
Pregnenolone	Marx et al ⁴⁴	Pregnenolone, N = 9; Placebo, N = 9; None described	No	Pregnenolone, 8/1; Placebo, 9/0	Pregnenolone, 52.68(6.31); Placebo, 49.43(12.19); Not reported	Yes	Composite BACS score 0–3 SD below the mean	BACS and MCCB; BACS Composite z score: Pregnenolone, -1.54(0.96); Placebo, -1.28(0.96); MCCB	SANS total: Pregnenolone, 50.75(12.21); Placebo, 47.56(12.09)	• Mean changes in composite BACS and MCCB scores were not significantly different in patients randomized to pregnenolone compared with placebo
NCT00560937								composite T score: Pregnenolone, 29.00(10.06); Placebo, 27.33(12.96)		 Serum pregnenolone increases predicted BACS composite scores at 8 weeks in the pregnenolone group, Increases in
										 allopregnanolone, a GABAergic pregnenolone metabolite, also predicted BACS composite scores Baseline pregnenolone, pregnenolone sulfate allopregnanolone levels were inversely correlated with improvements in
										MCCB composite scores, further supporting a possible role for neurosteroids in cognition. • Pregnenolone may be a promising therapeutic agent for negative symptoms and merits further investigation for cognitive symptoms
Pregnenolone + DHEA	Ritsner et al ⁴⁵	PREG 30 mg, N = 16; PREG 200 mg, N = 10; DHEA, N = 16; Placebo N = 16; None described		PREG 30 mg, 9/5; PREG 200 mg 5/1; DHEA, 10/3; Placebo, 8/3	PREG 30 mg, 38.3(9.2); PREG 200 mg 34.3(9.9); DHEA, 35.5(9.2); Placebo, 34.6(5.3); PREG 30 mg,	-	Not used	CANTAB; CANTAB Composite <i>z</i> score at baseline not reported	PANSS Positive Subscale: PREG 30 mg, 17.6(5.6); PREG 200 mg 20.5(9.2); DHEA, 19.2(5.1);	experienced significant reduction in positive and extrapyramidal

Compound (in bold)/NCT Identifier/Study Description as per www.clinicaltrials.gov Source	Number of Subjects Per Treatment Group/Power Calculations Provided (Yes/No)	Mean Age, Wears Sufficient Sample Size to Detect a Large Sex Distribution Illness, years Effect Size (Males/Fennales) (SD)	Mean Age, years (SD); Duration of Illness, years (SD)	Cognition as a Primary Outcome	Baseline Cognitive Impairment	Primary Cognitive Ouricome Variable and Mean Score (SD) on Primary Cognitive Outcome Variable	Mean Score (SD) on Symptom Severity Scale	Results Summary
NCT00174889 Phase I, interventional			15.1(8.0); PREG 200 mg, 11.7(7.7); DHEA, 10.3(7.3); Placebo, 11.1(6.5)	ວມົ			Placebo, 16.0(5.2)	• The authors note that a replication trial is needed with a larger sample and longer duration

Note: BACS, Brief Assessment of Cognition in Schizophrenia; BPRS, Brief Psychiatric Rating Scale; CANTAB, CAmbridge Neuropsychological Test Automated Battery; CPT *d*-prime, Continuous Performance Task (*d* is a measure of subjects ability to discriminate sound from background noise); GDS, Gordon Diagnostic System; HVLT, Hopkins Verbal Learning Test; MATRICS, Measurement and Treatment Research to Improve Cognition in Schizophrenia; MCCB, MATRICS Consensus Cognitive Battery; NAART, North American Adult Reading Test; NCT, National Libabry of Medicine began to include the Clinical Trials, gov registry number in the MEDLINE record when the number is published as part of the original paper. The format for the Clinical Trials, gov registry number even the MEDLINE record when the number is "NCT" followed by an 8-digit number, e.g.: NCT0000419; PANSS, Positive and Negative Syndrome Scale; RBANS, Repeatable Battery for the Assessment of Neuropsychological Status; SANS, Scale of Assessment of Negative Symptoms; SLOF, Self-Assessment of Functional Status in Schizophrenia; TMT, Trail Making Test; UCSD, University of California San Diego (UCSD) Performance Based Skills Assessment; UPSA, University of California San Diego Performance Skills Assessment; WCST, Wisconsin Card Sorting Test; WMS-III, Wexler Memory Scale -III results for many trials precluded any assessment of the most promising mechanisms of action.

What Has Been Learned So Far?

In general, a majority of completed and ongoing trials follow the MATRICS guidelines¹⁷ for studying an adjunctive/cotreatment agent in a randomized, placebocontrolled trial consisting of clinically stable participants with schizophrenia.^{17,51–53}

Compared with the ongoing trials, the completed addon trials were shorter, had smaller sample sizes, and were less consistent in choice of cognitive outcome measures. Since published results were available for only half of the completed trials, the conclusions we can draw about the overall success of these trials are limited. In general, the completed trials, as well as the subset with available results, were predominantly of ≤ 8 weeks duration. The sole exception was a trial²⁹ that assessed the effects of a 6-month add-on treatment with either minocycline or placebo on cognitive impairment in young subjects in early phase schizophrenia, aged 18-35 years. In this study, minocycline, a tetracycline antibiotic with a distinct neuroprotective profile, was found to be significantly superior to placebo at endpoint in improving cognitive functioning as well as negative symptoms and general outcome.²⁹ The original MATRICS guidespecify that a phase 3 registration trial should lines¹⁷ be of sufficient duration to show an enduring effect on cognition (ie. at least 6 months), and this recommendation remained unchanged in their recent revision.²⁰ The majority of trials reviewed here appear to have been proof-of-concept trials with a shorter duration. This approach is reasonable given the associated expense of longer studies that entail significant financial risk without conferring sufficient guarantee of an efficacy signal. In addition, there is insufficient data to support the proposition that longer study duration is associated with better results in neurocognition.

Typically, completed trials tended to have a sample size of <100 subjects, with many enrolling <50 subjects. The authors of several recently published add-on trials have commented that their negative results could have been related to limited sample sizes and the resulting low statistical power to detect changes in cognitive scores.^{38,43,44} Our analysis shows that only one in 17 completed trials with available results had sufficient power to detect a medium (d = 0.5) effect size, thus increasing the likelihood of a type II statistical error of concluding that a drug with true efficacy did not have beneficial effect.^{54,55} Some of the studies included in this analysis were conducted in the early phases of drug development and in keeping with their exploratory nature, involved small sample sizes. Given the large investment in time and resources required to run larger trials, small-sample studies and those that do not meet the rigorous requirements for a full-scale

pivotal trial, such as open-label studies, can contribute valuable evidence of efficacy and safety. These earlyphase studies assist drug developers in making important decisions about whether to invest financial resources in a drug's development. The application of nonstandard thresholds for statistical significance is reasonable in these circumstances, as is targeting patient populations that may be the most responsive to treatment. However, the results of underpowered studies such as those reviewed here, especially when negative, should be interpreted with caution.^{56,57} The fact that the overwhelming majority of studies reviewed here have not had sufficient statistical power challenges the field to draw accurate general conclusions about the potential for drug development for CIAS.

Most of the studies reviewed recruited clinically stable people with schizophrenia, aged between 18 and 55/60/65 years with a mean age between 40 and 49 years. Other age-related variables, such as age at disease onset or years since diagnosis, which may serve as a proxy for schizophrenia chronicity, were rarely reported. Although cognitive impairments are generally stable over relatively short periods of time in the longitudinal course of schizophrenia⁵⁸⁻⁶⁰ cognitive function is age dependent in healthy controls and schizophrenia samples. Larger deficits in working memory have been shown to exist in elderly vs first-episode people with schizophrenia, while worse recall of material in episodic memory, changes in select time-based measures of problem solving and fine motor dexterity have all been associated with greater length of illness.^{61,62} In some studies of behavioral interventions not reviewed comprehensively in this report, younger people with schizophrenia and those early in the course of illness appeared to benefit more from cognitive remediation than older people.^{63–65} Although the sample of chronic, stable participants with schizophrenia may be relatively convenient to recruit, these may not be the individuals who are most likely to show improvements in cognition.⁶⁶ A trial performed in younger subjects with recent illness onset²⁹ may yield more positive results than those conducted in patients with an average illness duration of >20 years (See table 1). It is reasonable to expect that younger patients with greater potential neuroplasticity may be optimal candidates for pharmacological intervention, but surprisingly, few data are available that address this question empirically.

What Are We Likely to Learn From Ongoing Studies?

Compared with the completed-add-on trials, the ongoing add-on trials are longer, have larger sample sizes, and are more likely to use a widely accepted standardized cognitive battery (eg, MCCB^{18,19}). This suggests that the MATRICS recommendations are being implemented in the more recent trials. The ongoing trials generally allow for recruitment of subjects aged between 18 and 55–

65 years, and it is likely that the actual age range will be comparable to the completed studies. However, 3 ongoing add-on studies are recruiting recent onset subjects; their results may help to determine which subjects are most likely to experience cognitive benefits.⁶⁶ The level of baseline cognitive impairment was defined in few ongoing trials. The MATRICS guidelines¹⁷ noted that in general, it is not necessary to exclude subjects with a high level of cognitive functioning in whom further improvement in cognition would not be expected to be demonstrated because with a properly constructed cognitive test battery, this level of performance is very rare. However, the question remains whether severely cognitively impaired subjects should be enrolled into CIAS trials. We still do not know the extent to which the presence of a "floor" effect on a cognitive test indicates minimal capacity for cognitive improvement. Analysis of extant cognitive data from previously completed studies could address whether severely impaired patients are negating an overall clinical benefit of a treatment, and surprisingly, little work in this area has been completed.

Among the ongoing add-on trials, 30.7% estimated an expected enrollment of >100 subjects. Such large samples imply multi-site trials, which present investigators and sponsors with specific challenges (for review, see ref.⁵⁴). For international clinical trials, it is also important to ensure the cross-cultural and linguistic adaptability of primary⁶⁷ and coprimary outcome measures.⁶⁸ Several large-scale multisite studies, including international trials, are currently underway, and upon their completion, it may be possible to determine whether specific recommendations for performing multisite trials with neurocognitive assessments have been successfully implemented, and how these recommendations may impact trial results. Early results suggest that good psychometric characteristics of the cognitive outcome measure are possible in large multisite studies if sufficient care is given to training and data quality.²¹ Our results also show that the percentage of ongoing add-on trials with sufficient statistical power to detect medium effect sizes has doubled in comparison to the completed add-on trials. However, more than half of ongoing trials still may have inadequate sample sizes. Although adequate sample size is an important determinant in the estimation of statistical power in each study, an important and underappreciated component of statistical power calculations is that relatively small changes in the reliability of the neurocognitive endpoints can have a strong effect on the sample size needed, especially when the magnitude of the expected effect is small to medium. It has been demonstrated that the MCCB^{18,19} has excellent reliability, minimal practice effects, and significant correlations with measures of functional capacity. These favorable psychometric properties have also been observed in the context of a large multisite industry trial for which it was designed.²¹ However, it is still not confirmed whether the MCCB is

Key Methodological Issues	
Design choice	Randomized, double-blind, placebo-controlled add-on design is preferred
	Crossover design may
	confound practice and treatment effects
Power	Reliability of outcome
	measure and sample
	size need to be sufficient
	to ensure adequate
	statistical power
Endpoint (cognitive	Validation of endpoints in
testing and intermediate	patients with schizophrenia
measure) selection	is essential
	Experience with the
	endpoint in clinical
	trials setting is important
	For international trials, endpoints should be
	adequately translated
	and culturally adapted;
	language and culture
	specific norms may
	enhance sensitivity to
	treatment effects
Patient population	Younger patients in the
	earlier phases of illness
	may have greater
	potential for benefit

Table 2. Key Methodological Issues in Trials Assessing PotentialCognitive-Enhancing Drugs in Schizophrenia

sensitive to change during pharmacological treatment. As its use has substantially increased in ongoing add-on trials, a wealth of data regarding this issue will be available in the next few years. To accommodate the needs of multinational trials, the MCCB has been translated into a range of languages.⁶⁷ Recently, the reliability, validity, and practicality of functionally meaningful co-primary measures was established,⁶⁸ and the MCCB impairment profile for schizophrenia outpatients became available.⁶⁹ Our search revealed the use of neuropsychological test batteries other than the MCCB (eg, BACS,²³ CAN-TAB,²⁴ and CSSB²⁵), though their use is somewhat limited in the ongoing trials. Future results may contribute to our understanding of their psychometric characteristics within the context of large multisite trials.

No clear pattern could be established in the choice of co-primary outcome related to functioning or functional capacity in either completed or ongoing trials. While the MATRICS initiative made clear recommendations regarding the cognitive outcome measure, it did not make strong recommendations about the choice of functional capacity measures, and several different strategies were considered to be acceptable. The recent VIM study⁶⁸ suggests that there are no optimal co-primary measures, although several of them have reasonable psychometric characteristics. The performance of these measures in

currently ongoing trials will provide additional practical information about their utility for future work.

Possible Reasons and Contributing Factors Related to Negative Study Results

Since half of the completed trials do not have results in the public domain and even fewer in the peer-reviewed literature, it is unfortunately challenging to make any reliable appraisals of the factors that may be associated with negative trial results. The possible methodological reasons for the lack of effect of co-treatment with potentially cognitive-enhancing drugs are varied. The main conclusion from our review of these studies is that most of the studies had woefully inadequate statistical power. Ongoing studies appear to have greater statistical power and the opportunity for positive results is greater. While crossover designs for cognitive outcomes are appealing due to their capacity to enhance power through within-subjects analyses, these trials may obscure effects that could be seen in parallel group studies because practice effects and treatment effects may be confounded.²² Although the possibility of genetic mediation of improvements in neurocognitive deficits is intriguing, the initial findings to date will require replication and functional validation.70

How May These Lessons Help Shape Future Trials?

Based on the information gathered in our analysis, we summarized the key issues pertinent to the implementation and conduct of trials assessing potential cognitiveenhancing drugs in schizophrenia and possible solutions (table 2).

Conclusions

A review of the trials listed on www.clinicaltrials.gov suggests that a substantial number of clinical trials of potential treatments for cognitive enhancement in schizophrenia are currently ongoing. The studies completed to date have not had sufficient statistical power to state confidently that a particular treatment does not have potential efficacy. Further, the predominant patient population in these studies has been older, chronic, and mostly male patients with schizophrenia, who may be the least likely to benefit from cognitive enhancement. Many ongoing studies have larger and more diverse samples and are likely to shed a brighter light on the challenges of CIAS trial design and methodology. These ongoing efforts may increase the probability of identifying treatments with beneficial effect on cognitive impairment in schizophrenia.

Funding

All authors contributed substantially to the conception and design, or acquisition of data, or analysis and interpretation of the data. All authors were involved in drafting and revising the manuscript for important intellectual content and all authors approved the final version to be published. Milana Zivkov, MD was a paid consultant to Pfizer, Inc, New York, NY, in connection with the development of this manuscript. None of the other external authors received funding from Pfizer, Inc. for their efforts. Funding to pay the Open Access publication charges for this article was provided by Pfizer, Inc.

Supplementary Material

Supplementary material is available at http://schizophreniabulletin.oxfordjournals.org.

Acknowledgments

R.S.E.K. served as a consultant for Abbott, Astellas, BiolineRx, Bristol-Myers Squibb, Cypress Bioscience, Eli Lilly Laboratories, EnVivo, Lundbeck, Merck, Pfizer, Roche, Shire, and Sunovion; he is a shareholder of NeuroCog Trials, Inc. and received royalties for Brief Assessment of Cognition in Schizophrenia (BACS) and MATRICS Battery (BACS Symbol Coding). R.S.E.K. receives research funding from Department of Veterans' Affairs; GlaxoSmithKline; National Institute of Mental Health; Novartis; Research Foundation for Mental Hygiene, Inc.; Singapore Medical Research Council. R.W.B. has served as a data safety monitoring board member for Cephalon, Otsuka, and Pfizer; a consultant to Abbott, Glaxo-Smith-Kline, Sanofi-Aventis, Scherring-Plough, Takeda; and as an Advisory Board member for Abbott, Astellas, AstraZeneca, Cypress Bioscience, Merck, Pfizer, Roche, Solvay Pharmaceuticals, Inc., Wyeth. S.R.M. served as consultant to Abbott, Pfizer, Wyeth, Sanofi Aventis, Lundbeck, Roche, Otsuka and received research support from Novartis and GlaxoSmithKline. N.S. served as a consultant for Dainippon Sumitomo, Eli Lilly and Company, Hoffman LaRoche, H Lundbeck, Pfizer, Inc. OrthoMcNeil Janssen, Merck Inc, Johnson and Johnson. A.D. and M.S. are full-time employees of Pfizer, Inc. with salary and stock options. M.Z. was a paid consultant to Pfizer, Inc. in connection with the development of this manuscript.

References

- Keefe RS, Fenton WS. How should DSM-V criteria for schizophrenia include cognitive impairment? *Schizophr Bull*. 2007;4:912–920.
- Saykin AJ, Shtasel DL, Gur RE, et al. Neuropsychological deficits in neuroleptic naive patients with first-episode schizophrenia. *Arch Gen Psychiatry*. 1994;51:124–131.
- 3. Nuechterlein KH, Barch DM, Gold JM, et al. Identification of separable cognitive factors in schizophrenia. *Schizophr Res.* 2004;72:29–39.

- 4. Green MF, Kern RS, Braff DL, et al. Neurocognitive deficits and functional outcome in schizophrenia: are we measuring the "right stuff"? *Schizophr Bull*. 2000;26:119–136.
- 5. Bryson G, Bell MD. Initial and final work performance in schizophrenia: cognitive and symptom predictors. *J Nerv Ment Dis.* 2003;191:87–92.
- 6. Burton SC. Strategies for improving adherence to second generation antipsychotics in patients with schizophrenia by increasing ease of use. *J Psychiatr Pract*. 2005;11:369–378.
- Prouteau A, Verdoux H, Briand C, et al. Cognitive predictors of psychosocial functioning outcome in schizophrenia: a follow-up study of subjects participating in a rehabilitation program. *Schizophr Res.* 2005;77:343–353.
- 8. Chen EY, Hui CL, Dunn EL, et al. A prospective 3-year longitudinal study of cognitive predictors of relapse in first-episode schizophrenic patients. *Schizophr Res.* 2005;77:99–104.
- 9. Spoletini I, Cherubini A, Di Paola M, et al. Reduced frontotemporal connectivity is associated with frontal gray matter density reduction and neuropsychological deficit in schizophrenia. *Schizophr Res.* 2009;108:57–68.
- Sun D, van Erp TG, Thompson PM, et al. Elucidating a magnetic resonance imaging-based neuroanatomic biomarker for psychosis: classification analysis using probabilistic brain atlas and machine learning algorithms. *Biol Psychiatry*. 2009;66:1055–1060.
- 11. Driesen NR, Leung HC, Calhoun VD, et al. Impairment of working memory maintenance and response in schizophrenia: functional magnetic resonance imaging evidence. *Biol Psychiatry*. 2008;64:1026–1034.
- 12. Haenschel C, Bittner RA, Haertling F, et al. Contribution of impaired early-stage visual processing to working memory dysfunction in adolescents with schizophrenia: a study with event-related potentials and functional magnetic resonance imaging. *Arch Gen Psychiatry*. 2007;64:1229–1240.
- 13. Rissling AJ, Makeig S, Braff DL, et al. Neurophysiologic markers of abnormal brain activity in schizophrenia. *Curr Psychiatry Rep.* 2010;12:572–578.
- 14. Buchanan RW, Freedman R, Javitt DC, et al. Recent advances in the development of novel pharmacological agents for the treatment of cognitive impairments in schizophrenia. *Schizophr Bull.* 2007;33:1120–1130.
- 15. Gray JA, Roth BL. Molecular targets for treating cognitive dysfunction in schizophrenia. *Schizophr Bull*. 2007;33:1100–1119.
- 16. Carter CS, Barch DM, Buchanan RW, et al. Identifying cognitive mechanisms targeted for treatment development in schizophrenia: an overview of the first meeting of the Cognitive Neuroscience Treatment Research to Improve Cognition in Schizophrenia Initiative. *Biol Psychiatry*. 2008;64:4–10.
- 17. Buchanan RW, Davis M, Goff D, et al. A summary of the FDA-NIMH-MATRICS workshop on clinical trial design for neurocognitive drugs for schizophrenia. *Schizophr Bull*. 2005;31:5–19.
- 18. Nuechterlein KH, Green MF, Kern RS, et al. The MATRICS Consensus Cognitive Battery, part 1: test selection, reliability, and validity. *Am J Psychiatry*. 2008;165:203–213.
- 19. Kern RS, Nuechterlein KH, Green MF, et al. The MATRICS Consensus Cognitive Battery, part 2: co-norming and standardization. *Am J Psychiatry*. 2008;165:214–220.
- Buchanan RW, Keefe RS, Umbricht D, et al. The FDA-NIMH-MATRICS Guidelines for clinical trial design of cognitive-enhancing drugs: what do we know 5 years later? *Schizophr Bull*. 2011;37:1209–1217.

- Keefe RS, Fox KH, Harvey PD, et al. Characteristics of the MATRICS Consensus Cognitive Battery in a 29-site antipsychotic schizophrenia clinical trial. Schizophr Res. 2011;125:161–168.
- Freedman R, Olincy A, Buchanan RW, et al. Initial phase 2 trial of a nicotinic agonist in schizophrenia. *Am J Psychiatry*. 2008;165:1040–1047.
- 23. Keefe RS, Goldberg TE, Harvey PD, et al. The Brief Assessment of Cognition in Schizophrenia: reliability, sensitivity, and comparison with a standard neurocognitive battery. *Schizophr Res.* 2004;68:283–297.
- 24. Robbins TW, James M, Owen AM, et al. Cambridge Neuropsychological Test Automated Battery (CANTAB): a factor analytic study of a large sample of normal elderly volunteers. *Dementia*. 1994;5:266–281.
- 25. Maruff P, Wilson P, Currie J. Abnormalities of motor imagery associated with somatic passivity phenomena in schizophrenia. *Schizophr Res.* 2003;60:229–238.
- Patterson TL, Goldman S, McKibbin CL, et al. UCSD Performance-Based Skills Assessment: development of a new measure of everyday functioning for severely mentally ill adults. *Schizophr Bull*. 2001;27:235–245.
- 27. American Psychiatric Association. Global Assessment of Functioning Scale. Diagnostic and Statistical Manual—III rd Edition, Revised. Washington, DC: American Psychiatric Press; 1987.
- 28. Strauss JS, Carpenter WT Jr. Prediction of outcome in schizophrenia: five year outcome and its predictors. *Arch Gen Psychiatry*. 1977;34:159–163.
- Levkovitz Y, Mendlovich S, Riwkes S, et al. A double-blind, randomized study of minocycline for the treatment of negative and cognitive symptoms in early-phase schizophrenia. *J Clin Psychiatry*. 2010;71:138–149.
- Javitt DC, Buchanan RW, Keefe RSE, et al. Effect of the neuroprotective peptide davunetide (AL-108) on cognition and functional capacity in schizophrenia. *Schizophrenia Res.* In press.
- Goff DC, Lamberti JS, Leon AC, et al. A placebo-controlled add-on trial of the Ampakine, CX516, for cognitive deficits in schizophrenia. *Neuropsychopharmacology*. 2008;33:465–472.
- 32. Kane JM, D'Souza DC, Patkar AA, et al. Armodafinil as adjunctive therapy in adults with cognitive deficits associated with schizophrenia: a 4-week, double-blind, placebocontrolled study. *J Clin Psychiatry*. 2010;71:1475–1481.
- Kelly DL, Buchanan RW, Boggs DL, et al. A randomized double-blind trial of atomoxetine for cognitive impairments in 32 people with schizophrenia. J Clin Psychiatry. 2009;70:518–525.
- Friedman JI, Carpenter D, Lu J, et al. A pilot study of adjunctive atomoxetine treatment to second-generation antipsychotics for cognitive impairment in schizophrenia. J Clin Psychopharmacol. 2008;28:59–63.
- 35. AstraZeneca and Targacept announce results from trial of AZD3480 for cognitive dysfunction in schizophrenia. 10 December 2008. http://www.news-medical.net/news/2008/ 12/10/43968.aspx. Accessed November 06, 2011.
- Honer WG, Thornton AE, Chen EY, et al. Clozapine alone versus clozapine and risperidone with refractory schizophrenia. *N Engl J Med.* 2006;354:472–482.
- 37. Buchanan RW, Javitt DC, Marder SR, et al. The Cognitive and Negative Symptoms in Schizophrenia Trial (CONSIST): the efficacy of glutamatergic agents for negative symptoms and cognitive impairments. Am J Psychiatry. 2007;164:1593–1602.

- Goff DC, Cather C, Gottlieb JD, et al. Once-weekly Dcycloserine effects on negative symptoms and cognition in schizophrenia: an exploratory study. *Schizophr Res.* 2008;106: 320–327.
- 39. Buchanan RW, Conley RR, Dickinson D, et al. Galantamine for the treatment of cognitive impairments in people with schizophrenia. *Am J Psychiatry*. 2008;165:82–89.
- 40. Memory Pharmaceuticals Achieves Enrollment Goal for Phase 2 Study of MEM 3454 in Cognitive Impairment Associated with Schizophrenia. 19 November 2008. http:// www.life-sciences-germany.com/news/press-release-memorypharmaceuticals-corporation-roche-group-2008-2001-89665. html. Accessed November 06, 2011.
- 41. Lieberman JA, Papadakis K, Csernansky J, et al. A randomized, placebo-controlled study of memantine as adjunctive treatment in patients with schizophrenia. *Neuropsychopharmacology*. 2009;34:1322–1329.
- Buchanan RW, Keefe RS, Lieberman JA, et al. A randomized clinical trial of MK-0777 for the treatment of cognitive impairments in people with schizophrenia. *Biol Psychiatry*. 2011;69:442–449.
- Freudenreich O, Henderson DC, Macklin EA, Evins AE, Fan X, Cather C, Walsh JP, Goff DC. Modafinil for clozapine-treated schizophrenia patients: a double-blind, placebo-controlled pilot trial. J Clin Psychiatry. 2009;70: 1674–1680.
- 44. Marx CE, Keefe RS, Buchanan RW, et al. Proof-of-concept trial with the neurosteroid pregnenolone targeting cognitive and negative symptoms in schizophrenia. *Neuropsychopharmacology*. 2009;34:1885–1903.
- 45. Ritsner MS, Gibel A, Shleifer T, et al. Pregnenolone and dehydroepiandrosterone as an adjunctive treatment in schizophrenia and schizoaffective disorder: an 8-week, doubleblind, randomized, controlled, 2-center, parallel-group trial. *J Clin Psychiatry*. 2010;71:1351–1362.
- 46. Treatment of Cognitive Impairment in Men With Schizophrenia (MK5757-005). http://clinicaltrials.gov/ct2/show/results/ NCT00848484?term=NCT00848484&rank=1§=X0125#all. Accessed November 06, 2011.
- 47. Goff DC, Cather C, Freudenreich O, et al. A placebocontrolled study of sildenafil effects on cognition in schizophrenia. *Psychopharmacology (Berl)*. 2009;202:411–417.
- MK0249 for the Treatment of Cognitive Impairment in Patients With Schizophrenia (0249-016). http://clinicaltrials. gov/ct2/show/results/NCT00506077?term%20825=NCT 00506077&rank=1. Accessed November 06, 2011.
- 49. Kane J, Cohen M, Zhao J, et al. Efficacy and safety of asenapine in a placebo- and haloperidol-controlled trial in patients with acute exacerbation of schizophrenia. *J Clin Psychopharmacol.* 2010;30:106–115.
- 50. Kinon BJ, Zhang L, Millen BA, et al. A multicenter, inpatient, phase 2, double-blind, placebo-controlled dose-ranging study of LY2140023 monohydrate in patients with DSM-IV schizophrenia J Clin Psychopharmacol. 2011;31:349–355.
- Keefe RS, Seidman LJ, Christensen BK, et al. Comparative effect of atypical and conventional antipsychotic drugs on neurocognition in first-episode psychosis: a randomized, double-blind trial of olanzapine versus low doses of haloperidol. *Am J Psychiatry*. 2004;161:985–995.
- Harvey PD, Rabinowitz J, Eerdekens M, et al. Treatment of cognitive impairment in early psychosis: a comparison of risperidone and haloperidol in a large, long-term trial. *Am J Psychiatry*. 2005;162:1888–1895.

- McEvoy JP, Lieberman JA, Perkins DO, et al. Efficacy and tolerability of olanzapine, quetiapine, and risperidone in the treatment of early psychosis: a randomized, double-blind 52-week comparison. *Am J Psychiatry*. 2007;164:1050–1060.
- 54. Leon AC. Implications of clinical trial design on sample size requirements. *Schizophr Bull*. 2008;34:664–669.
- Keefe RS, Harvey PD. Implementation considerations for multisite clinical trials with cognitive neuroscience tasks. *Schizophr Bull*. 2008;34:656–663.
- Kraemer HC, Mintz J, Noda A, et al. Caution regarding the use of pilot studies to guide power calculations for study proposals. *Arch Gen Psychiatry*. 2006;63:484–489.
- 57. Leon AC, Davis LL, Kraemer HC. The role and interpretation of pilot studies in clinical research. *J Psychiatr Res.* 2011;45:626–629.
- Rund BR. A review of longitudinal studies of cognitive functions in schizophrenia patients. *Schizophr Bull*. 1998;24: 425–435.
- Bowie CR, Reichenberg A, Rieckmann N, et al. Stability and functional correlates of memory-based classification in older schizophrenia patients. *Am J Geriatr Psychiatry*. 2004;12: 376–378.
- Bonner-Jackson A, Grossman LS, Harrow M, et al. Neurocognition in schizophrenia: a 20-year multi-follow-up of the course of processing speed and stored knowledge. *Compr Psychiatry*. 2010;51:471–479.
- 61. Zanello A, Curtis L, Badan Bâ M, et al. Working memory impairments in first-episode psychosis and chronic schizo-phrenia. *Psychiatry Res.* 2009;165:10–18.

- 62. Sponheim SR, Jung RE, Seidman LJ, et al. Cognitive deficits in recent-onset and chronic schizophrenia. *J Psychiatr Res.* 2010;44:421–428.
- 63. Wykes T, Reeder C, Landau S, et al. Does age matter? Effects of cognitive rehabilitation across the age span. *Schizophr Res.* 2009;113:252–258.
- 64. Eack SM, Hogarty GE, Cho RY, et al. Neuroprotective effects of cognitive enhancement therapy against gray matter loss in early schizophrenia: results from a 2-year randomized controlled trial. *Arch Gen Psychiatry*. 2010;67:674–682.
- 65. Eack SM, Greenwald DP, Hogarty SS, et al. Cognitive enhancement therapy for early-course schizophrenia: effects of a two-year randomized controlled trial. *Psychiatr Serv.* 2009;60:1468–1476.
- Marder SR. Lessons from MATRICS. Schizophr Bull. 2011;37:233–234.
- Harvey PD, Green MF, Nuechterlein KH. Latest developments in the MATRICS process. *Psychiatry (Edgmont)*. 2010;7:49–52.
- Green MF, Schooler NR, Kern RS, et al. Evaluation of functionally meaningful measures for clinical trials of cognition enhancement in schizophrenia Am J Psychiatry. 2011;168: 400–407.
- 69. Kern RS, Gold JM, Dickinson D, et al. The MCCB impairment profile for schizophrenia outpatients: results from the MATRICS psychometric and standardization study *Schizophr Res.* 2011;126:124–131.
- McClay JL, Adkins DE, Aberg K, et al. Genome-wide pharmacogenomic study of neurocognition as an indicator of antipsychotic treatment response in schizophrenia. *Neuropsychopharmacology*. 2011;36:616–626.